BRINGING EVIDENCE TO LIFE WAS NEVER SO EASY.

Gain the flexibility you need with Sanction[®] 4 litigation presentation software.

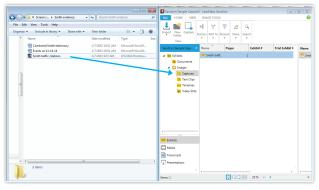
What does it take to present your case? Sound strategy and a convincing delivery have always been fundamental. But today—with many distractions competing for the attention of your audience—the right technology makes a significant difference.

Presentation software designed specifically for litigation provides the control you need to bring evidence to life for your audience. Whether you are presenting at client meetings, mediation, settlement hearings or trial, **Sanction® 4 litigation presentation software** gives you greater flexibility, stability and ease of use.



Gain more control with flexible new Sanction 4 capabilities

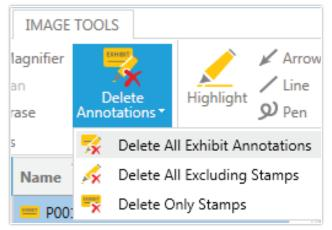
Sanction 4 enhancements give you more flexibility and control as you import evidence, organize it and present your case.



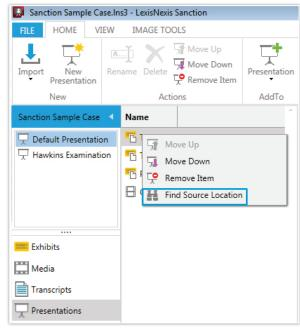
Drag and drop to import documents, images, media and transcripts from your computer into Sanction.

Sanction Options						
General	🖃 Change th	he settings for Transcripts				
Exhibits	Synchronized	d Transcript Options				
Transcripts	Display Time Stamp					
Presentations	• Highlight Color					
	Transcript Text					
	Font Settings:	Courier New * 14 * A *				
		Constantia				
		Cooper Black				
		Copperplate Gothic Bold				
		Copperplate Gothic Light				
		Corbel				
		Cordia New				
		CordiaUPC				
		Courier New				
		OK Cancel				


Set font options for transcripts. Configure a default font, font size and font colour for the transcript display.



Delete all annotations or exhibit stamps that were applied to an exhibit or to specific exhibit pages.



Easily find source items for a presentation in your case folders.



Rotate individual pages and entire documents.

Plus, gain these enhanced capabilities with Sanction 4:

- Save time with new keyboard shortcuts (hotkeys), including Ctrl-J to advance presentation items from right to left like turning pages in a book.
- Copy video files to the case folder for reference.
- Create copies of exhibit pages. Save as many copies of an exhibit page as you want and apply a different set of annotations to each copy.
- Set the default edge in the Tear Out tool, which is used to temporarily magnify one or more rectangular areas of an exhibit. Now you can change the default border of tear outs to a jagged or "ripped" edge.
- Adjust your column layout. Adjust column width, move columns and sort by column for exhibits and media.
- Gain better support for dual monitors to present evidence your way.

Intuitive, reliable software helps you bring case evidence to life

Quick mastery: You'll be up and running in 10 minutes: Competing products layer in complex, though seldom-used features that can take hours, even days to master.

Performance: Industry-leading reliability, stability. Call up exhibits, PDF documents, video and other media quickly during your presentation. Be confident that Sanction software won't let you down.

Speed: Videos and other exhibits including PDF files will display right away. No waiting during your presentations.

Versatility: Create dramatic zooms, text tear-outs, powerful side-by-side comparisons and more. All with just a few clicks. Pull up any piece of evidence on the fly—at any point during your presentation.

Organize evidence and create polished materials to present with confidence

Sanction helps you deliver visual and audio impact in a variety of ways.



You can quickly pull up exhibits and annotate, highlight and zoom in on them in real time.

HILE HOME VIEW							_
port Media Text V Clip Clip S	ideo Rena Still	Actions Add To Presentation Show Levent					
			PP				T
anction Sample Case 🤜		Page 5 of 1 - 13 Deposition of Wayne Varvaro	DepoVid	Name	Duration	Stop Start	
Deposition of Joan Tu	Enter text	and press Enter to search.	3.5	Clip1	00:13.9	07:41 07:27	a.
	09	 would it be during the summer of 2002 at some 					
Deposition of Philip H	10	point?					
Deposition of Susan S	F 11	A. Yes. When you say "summer," if you're talking					
Deposition of Wayne	12	June, July, and so forth, yes.					
- Deposition of Wayne	13	Q. Okay. Thank you. And what would the county					
	14	have been doing out there to begin with?					
	15	A. The county would get a call saying that there					
	16	was water coming up out of the ground, and we would go in					
	17	and shut the main off and cut the asphalt or concrete and					
	18	make repairs and turn the water service back on.					
	19	Does that require you to shut down the water					
	20	within the facilities that are close by or affected by					
	21	that?	• 00:03	:23			
	22	A. We turn off the mains, six-inch mains or so					
23	forth like that. Yes, that's off.						
	24	Q. Okay. In terms of educating me on this, what					
	25	does that encompass? How do you do that?	Create Media Clip				
	6:01	A. There is a valve that feeds certain sections	Set Clip Start Set Clip End				
02	02	within that subdivision that we can turn off and isolate					
	03	certain sections and not affect the other customers.	Quick Clip:				
	04	Q. Okay. And who actually does that? Do you have					
	05	a crew who works for the water department that do all of	Media Clip Info				
	06	that?					
Exhibits	07	A. Yes, sir, service workers.	Name:				
9	08	And do you keep records of the locations that					
Media	09	you work on and the employees?	Description:				
h	10	A. There's records of breaks and but no details					
Transcripts	11	of who was on what job and at that time or whatever.	5 Start: End: 3				
Presentations	12	Q. Okay. And the records of the breaks indicate					
- Presentations	10			1.11			

Use Sanction to play audio recordings while displaying relevant documents, images, timelines or animations. You can also play video testimony synchronized with deposition transcripts.

Sanction also enables you to:

- Layer and peel away images such as medical illustrations and crime scene recreations
- · Load, organize and present all your case information with ease, using just a few mouse clicks
- Incorporate all your document evidence including PDF files
- Easily create media clips and precise, focused video designations. You can also create and edit video clips on the fly in response to a judge's rulings during trial
- Readily adjust and adapt displayed evidence, and use a suite of annotation tools to enhance evidence display
- Bates number, exhibit stamp and manage evidence electronically

Learn more about Sanction 4 litigation presentation software. at www.lexisnexis.ca/sanction



LexisNexis and the Knowledge Burst logo are registered trademarks of Reed Elsevier Properties Inc., used under licence. Butterworths is a registered trademark of Reed Elsevier (U.K.) Limited and its affiliated companies. Other products or services may be trademarks, registered trademarks or service marks of their respective companies. © 2015 LexisNexis Canada Inc. All rights reserved. Sanction4-LiPricec_BH 0315